

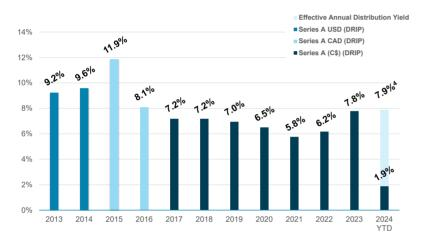
# FUND FACT SHEET A Series Units

FundServ Code	Unit Class	Trailer Fee
TRZ 360	A Series	100 bps

Trez Capital Yield Trust U.S. (CAD)'s investment objective is to preserve invested capital, while generating an attractive stream of income in Canadian dollars by investing primarily in a portfolio of mortgages secured by real property located in the United States.

FUND DETAILS	;		
Fund Type	Open-ended pooled mortgage fund	Inception	January 1, 2017
Eligibility	RRSP, RRIF, DPSP, RDSP, RESP, TFSA, IPP, FHSA	Unit Value	\$10
Purchase	T+2	Redemption	T+20, subject to 1% retraction penalty if redeemed within $1^{\rm st}{\rm yr}$
Management Fee	1.50% + 1.00% trailer fee	Incentive Fee	10% of net operating income
Distribution	Monthly	Target Return <sup>2</sup>	8.0%

## PERFORMANCE HISTORY (DRIP)<sup>3</sup>



CORPORATE SUMMARY	
Manager	Trez Capital Fund Management Limited Partnership
Corporate Group AUM⁵	\$5.4 Billion
Manager AUM⁵	\$3.0 Billion
Fund AUM	\$1,199,265,523
PERIOD	RETURN <sup>6</sup>
Since Inception	7.8%
5 - Year	6.6%
3 - Year	6.6%
1 - Year	7.8%

PORTFOLIO METRICS

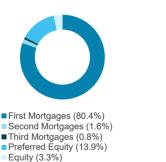
Weighted Average LTV7

Weighted Average Term-to-Maturity

(Months)<sup>8</sup>

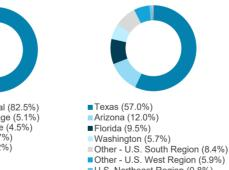
#### PORTFOLIO DIVERSIFICATION

SECURITY RANK



Residential (82.5%)
Self-Storage (5.1%)
Mixed-Use (4.5%)
Retail (3.7%)
Other (4.2%)

GEOGRAPHIC REGION



- U.S. Northeast Region (0.8%)
- U.S. Midwest Region (0.7%)

### THE TREZ CAPITAL FAMILY OF FUNDS

Through its unique debt funds, Trez Capital provides investors with the broadest range of mortgage debt investment products. These funds encompass private investment products sold through registered investment dealers, cater to different risk profiles and provide exposure to both Canadian and U.S. mortgage markets. Since 1997, Trez Capital has funded over 1,800 loans totalling more than \$19 Billion CAD and is one of Canada's largest non-bank commercial mortgage lenders.

#### For further information please contact Investor Services | T: 1.877.689.0821 | E: investor-services@trezcapital.com | Visit us at: trezcapital.com

'All amounts are expressed in CAD unless otherwise specified, unaudited and non-consolidated, as at March 31, 2024. <sup>2</sup>December 2024 monthly annualized target return. <sup>3</sup>All reported returns are net of fees. <sup>4</sup>Effective annual distribution yield based on the March 31, 2024 distribution rate. <sup>6</sup>Corporate Group AUM and Manager AUM are estimated as at March 31, 2024. <sup>6</sup>Based on audited annualized returns as at December 31, 2023. <sup>7</sup>Includes equivalent calculation for preferred equity investments.

These materials are not to be distributed, reproduced or communicated to a third party without the express written consent of Trez Capital Fund Management Limited Partnership. These materials should be read in conjunction with the Offering Memorandum dated April 29, 2024 including the risk factors identified therein. These materials are for informational purposes only and do not constitute an offer to sell or a solicitation to buy securities. Past results are not indicative of future performance. Corporate Group AUM includes assets held by all Trez related entities as well as Manager AUM.



159

67.7%

12.0